## Massachusetts All-Payer Claims Database: Technical Assistance Group (TAG)

December 8, 2015



for health information and analysis

## **Agenda**

- Housekeeping
- Intake Version 5.0
- Enrollment and Medical Expenditure Trends Updates
- Wrap Up

## Housekeeping

- Pharmacy Claims Versioning
- Division of Insurance (DOI) Meetings

### **Intake Version 5.0**

MA APCD Intake Process	Timeline
Data Partners Propose Version 5 Updates	November 2015
Proposals Shared/Discussed with Carriers	December 2015
Draft Submission Guides published	January 2016
Guides Reviewed at Technical Advisory Group	January 2016
Carrier Comment Period	January 2016
Administrative Bulletin and Guides Adopted	February 2016
Development/Testing	March/June 2016
Carrier Testing	July 2016
MA APCD Intake Version 5 Production	August 2016

#### **Intake Version 5.0**

- Minimal Changes
- No New Data Elements
- Limited to Provider and Eligibility
- Updated Edits
- Category/Threshold Updates
- Language Clarifications



#### **Intake Version 5: Provider**

- Providers inactive before January 2010 should not be included Update edits
- PV011 Suffix
   Repurpose to capture clinical suffix (i.e. MD, DO, NP, etc)
- PV032 Registered Provider Organization (RPO)
   Move from Category Z to Category B

#### **Intake Version 5: Provider**

- PV034 Provider ID Code
   Update edits against NPPES
- PV039 National Provider ID
   Update edits against NPPES
- PV056 Provider Affiliation
   Update to Category A Lower Threshold



## **Intake Version 5.0: Eligibility**

- ME031 Special Coverage
   Add code for Connector Care
- ME046 Member PCP ID Update threshold



## Future Updates: Workgroups

- Premiums Workgroup
- Provider Workgroup
- Coverage Flag Workgroup
- Plan/Network/Cost Share/Product Workgroup

#### CHIA Public Reporting Updates: Enrollment and Medical Expenditure Trends

Ashley Storms | Senior Health System Policy Analyst Kevin Meives | Senior Health System Policy Analyst

December 8, 2015



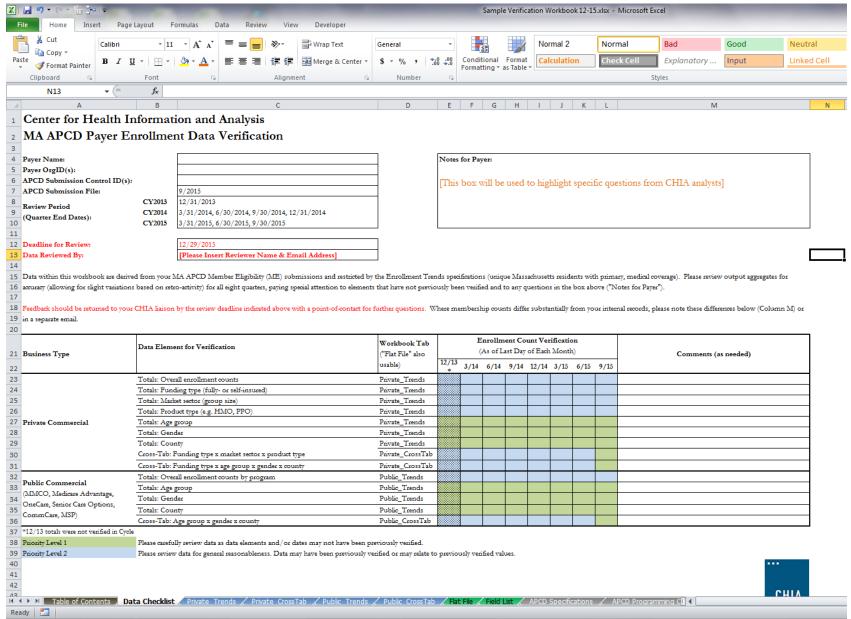
center for health information and analysis

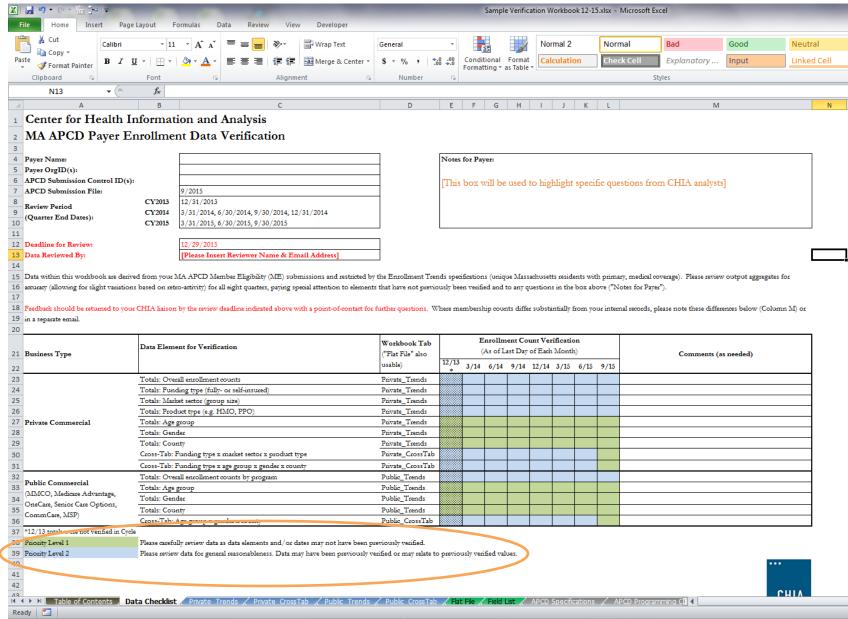
## **Enrollment Trends**

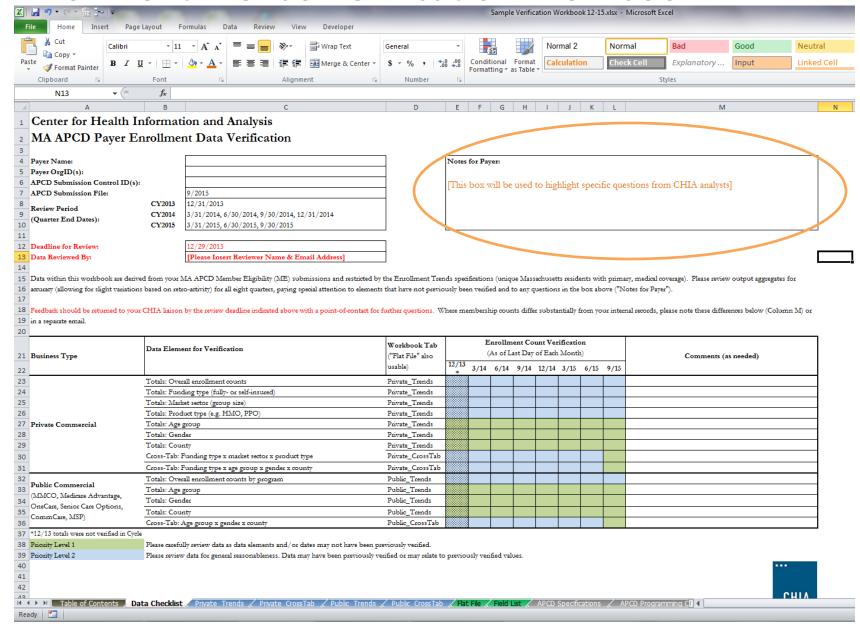
#### **Enrollment Trends Timeline**

Sept. 2015	Oct. 2015	Nov. 2015	Dec. 2015	Jan. 2016
Follow-up on rem	aining data issues			
	Supplemental enrollment reporting (identified payers)			
	Sept. 2015 file submission			
		Data analysis		
		Payer data verification		
				Reporting

Payer data verification deadline: **December 29, 2015** 







- Feedback should be returned to your CHIA liaison by December 29<sup>th</sup>
- Payers may save "Data Checklist" tab in a new workbook and return to liaison with any comments
- Include name and email address for main point of contact

# Medical Expenditure Trends

#### **Medical Expenditure Trends**

- Enrollment Trends has produced accurate, reliable membership data for each payer using the payers' Member Eligibility (ME) files
- Next step is to assign and verify for accuracy and completeness those members' medical claims, as submitted in payers' Medical Claims (MC) files

#### Goal

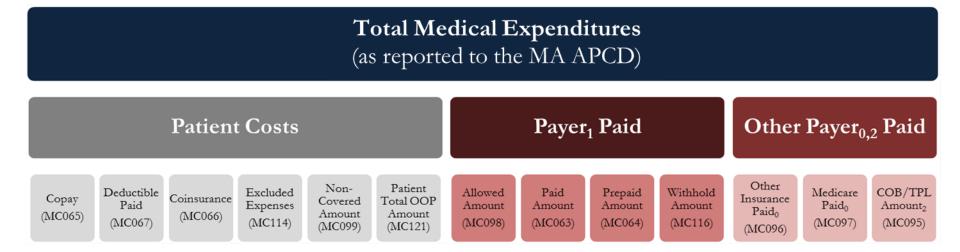
- To produce reliable, payer-verified per member per month (PMPM) measures of the cost of health care services for Massachusetts residents by enrollment subpopulations. For example:
  - ☐ Total monthly expenditures by market sector
  - ☐ Payer-paid PMPMs for fully-insured HMO enrollees:

$$PMPM = \frac{\sum Paid \ (for \ claims \ incurred \ while \ member \ was \ FI \ HMO)}{\sum Member \ Months \ (for \ FI \ HMO \ members)}$$

#### Methods

- Payers' Medical Claims (MC) data merged to Member Eligibility (ME) data on Carrier Specific Unique Member ID (ME107) for:
  - ☐ The Enrollment Trends population;
  - ☐ Claims with dates of services in State Fiscal Year 2014 (July 2013 June 2014).
  - ☐ Run out into CY2015
- Analysis restricted to "final versioned" medical claims, using CHIA logic developed in partnership with payers
- Like enrollment, claims data will be able to be aggregated and analyzed by Coverage Type (ME029), Insurance Type Code Product (ME003), and Market Category Code (ME030) for commercial, MassHealth MCO, and Medicare Advantage populations.

#### **Methods**



- Working to understand how each payer populates these APCD fields
- Individual financial fields are building blocks to total medical costs PMPM, broken out by patient- vs. payer-paid
- Compared against quality control totals (e.g. Premiums Data Request, Total Medical Expenses, Milliman, HPC)

#### **Payer Partnership**

Quality control totals

MA APCD field logic

Data verification and anomaly troubleshooting

#### **Timeline**

Q1 2	2016		Q2 2016	Q3 2	2016	Q4 2016
CHIA payer	data review					
	control total gic requests					
		Payer data verification				
						Public Reporting

#### **Contact Information**

#### For questions about Enrollment Trends:

Contact your CHIA liaison and Ashley Storms at <a href="mailto:ashley.storms@state.ma.us">ashley.storms@state.ma.us</a>

#### For questions about Medical Expenditure Trends:

Contact your CHIA liaison and Kevin Meives at kevin.meives@state.ma.us

## **Next Meetings**

January 12, 2016 @ 2:00 pm

February 9, 2016 @ 2:00 pm



## Questions?

