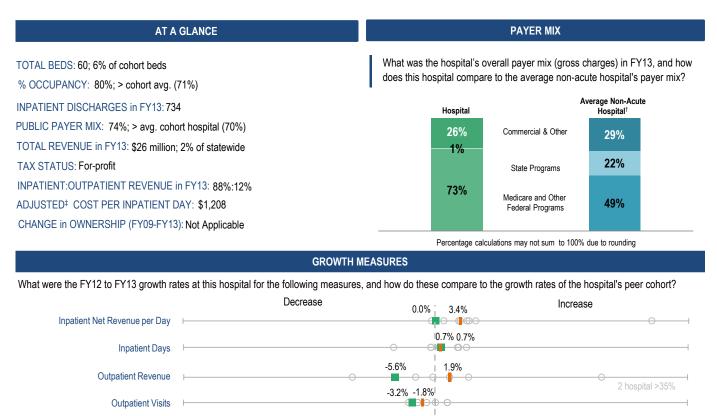
## 2013 Hospital Profile: WHITTIER REHABILITATION HOSPITAL - BRADFORD

Whittier Rehabilitation Hospital-Bradford is a for-profit rehabilitation hospital located in Bradford. It provides inpatient and outpatient rehabilitation services. It is a member of the Whittier Health Network. From FY09 to FY13, inpatient days increased 3.2% at the hospital, the same as the median increase in its peer cohort. Outpatient visits increased more sharply in this period, by 24.1%, compared to a median increase of 2.4% among cohort hospitals. Whittier Rehabilitation Hospital-Bradford earned a profit in three of the five years. It had a total margin of -2.3% in FY13, lower than the median total margin in its cohort of 3.3%.



Hospital Peer Cohort O Other Cohort Hospitals

-35%



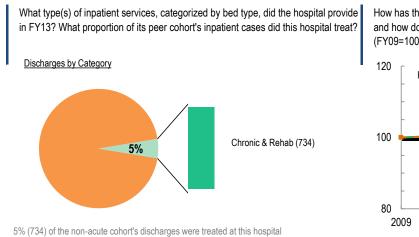
-10%

-5%

0%

5%

10%



-30%

-25%

-20%

-15%

How has the hospital's average length of stay changed compared to FY09, and how does this hospital compare to its peer cohort median? (FY09=100)

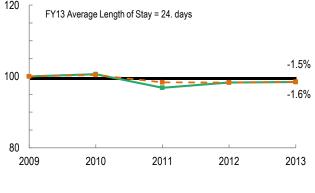
15%

20%

25%

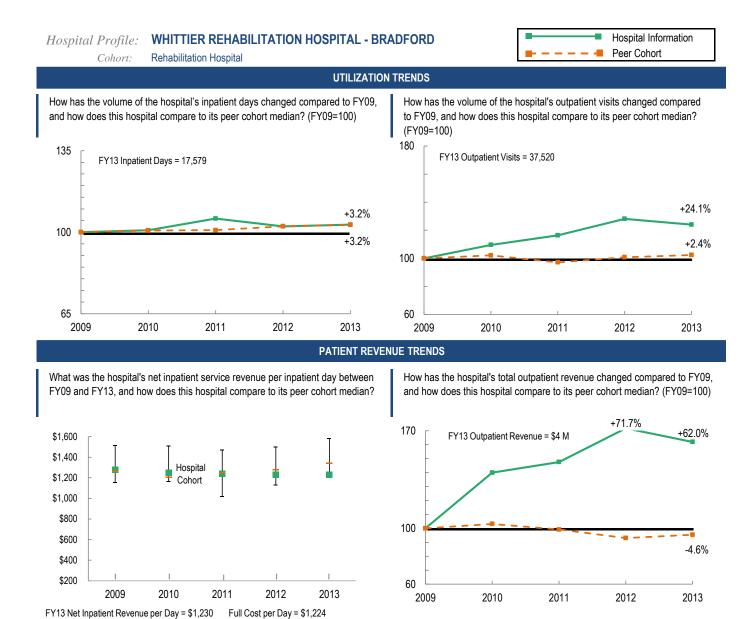
30%

35%



Hospital

For descriptions of the metrics, please see Technical Appendix.





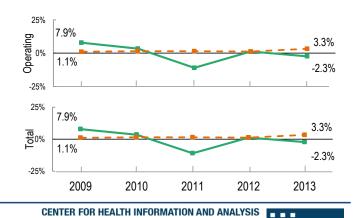
How have the hospital's total revenue and costs changed between FY09 and FY13?

Revenue, Cost & Profit/Loss (in millions)

Operating Non-Operatin

Full Cost per Day = \$1,224

What were the hospital's operating and total margins between FY09 and FY13, and how do these compare to the medians of its peer cohort hospitals?



FY	Total Revenue	Revenue	Revenue	Costs	Total Profit/Loss	
2009	\$25	\$25	\$0	\$23	\$2.0	
2010	\$25	\$25	\$0	\$25	\$0.9	
2011	\$26	\$26	\$0	\$29	(\$2.9)	
2012	\$26	\$26	\$0	\$26	\$0.3	
2013	\$26	\$26	\$0	\$27	(\$0.6)	

For descriptions of the metrics, please see Technical Appendix.

Non-acute hospitals in Massachusetts are typically identified as psychiatric, rehabilitation, and chronic care facilities. CHIA has defined non-acute hospitals in this publication using the Massachusetts Department of Public Health (DPH) and Department of Mental Health (DMH) license criteria. <sup>‡</sup> Costs were adjusted to exclude direct medical education costs and physician

compensation.

<sup>†</sup> Average Hospital does not include Specialty hospitals.

http://chiamass.gov/hospital-profiles

CHIA