NEW ENGLAND REHABILITATION HOSPITAL

New England Rehabilitation Hospital is a for-profit rehabilitation hospital located in Woburn. It has 210 staffed beds, making up 20% of all staffed hospital beds among rehabilitation hospitals. All 210 of its beds are chronic care and rehabilitation beds. It is a member of the HealthSouth Corporation.

SERVICES New England Rehabilitation Hospital provides inpatient and outpatient rehabilitation services. In FY12, the average length of stay at New England Rehabilitation Hospital was 15 days.

FINANCIAL PERFORMANCE New England Rehabilitation Hospital's total revenue in FY12 was \$49 million. Its FY12 public payer mix was 75%, higher than the average rehabilitation hospital. Its FY12 inpatient cost‡ per day was \$1,289, 11% higher than the average rehabilitation hospital. It reported a loss each year from FY09 to FY12, with its smallest loss of \$667,849 (-1.4% total margin) in FY12.

AT A GLANCE

TOTAL BEDS: 210, 20% of cohort beds

% OCCUPANCY: 47%, lowest in cohort (avg. 69%)

PUBLIC PAYER MIX: 75%, > avg. cohort hospital (71%)

TOTAL REVENUE in FY12: \$49 million, 3.9% of statewide

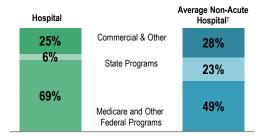
TAX STATUS: For profit

INPATIENT: OUTPATIENT REVENUE in FY12: 89%:11%

TOTAL MARGIN in FY12: -1.4% (-\$0.7 million)

PAYER MIX

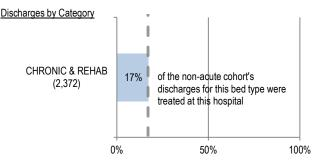
What was the hospital's overall payer mix (gross charges) in FY12, and how does this hospital compare to the average non-acute hospital's payer mix?



Percentage calculations may not sum to 100% due to rounding

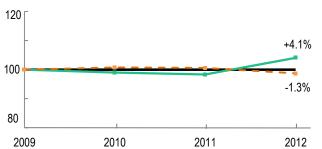
SERVICES

What type(s) of inpatient services, categorized by bed type, did the hospital provide in FY12? What proportion of its peer cohort's inpatient cases did this hospital treat?



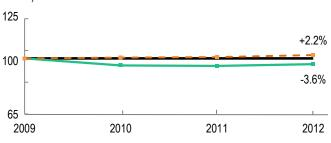
Hospital = 17% of the total cohort discharges

How has the hospital's average length of stay changed compared to FY09, and how does this hospital compare to the average hospital in its peer cohort? (FY09=100)

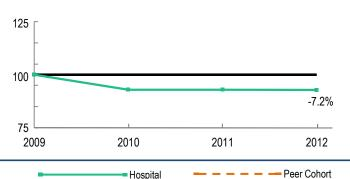


UTILIZATION TRENDS

How has the volume of the hospital's inpatient days changed compared to FY09, and how does this hospital compare to the average hospital in its peer cohort? (FY09=100)



How has the volume of the hospital's outpatient visits changed compared to FY09? (FY09=100)



For descriptions of the metrics, please see Technical Appendix.

NEW ENGLAND REHABILITATION HOSPITAL

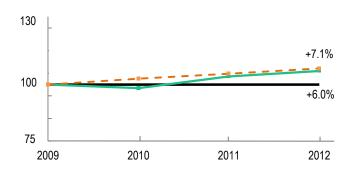
Cohort: Rehabilitation Ho

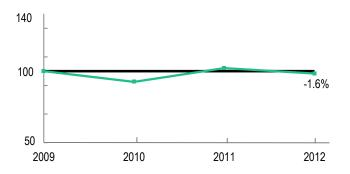
Rehabilitation Hospital

Hospital Information Peer Cohort

How has the hospital's inpatient cost[‡] per day changed compared to FY09, and how does this hospital compare to the average hospital in its peer cohort? (FY09=100)

How have the hospital's total outpatient costs changed compared to FY09? (FY09=100)





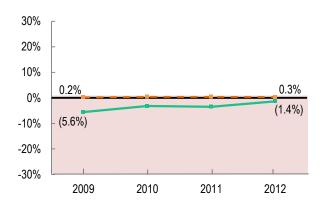
FINANCIAL PERFORMANCE

COST TRENDS

How have the hospital's total revenue and costs changed between FY09 and FY12?

Revenue, Cost & Profit/Loss (in millions)					
FY	Total Revenue	% Change	Total Cost	% Change	Total Profit/Loss
2009	\$47		\$49		(\$2.6)
2010	\$45	-3.0%	\$47	(5.1%)	(\$1.4)
2011	\$47	3.6%	\$49	4.0%	(\$1.7)
2012	\$49	4.8%	\$50	2.6%	(\$0.7)

What was the hospital's total margin between FY09 and FY12, and how does this compare to the median of its peer cohort hospitals?



For more information, please contact:

CENTER FOR HEALTH INFORMATION AND ANALYSIS

Two Boylston Street, 5th Floor

Boston, MA 02116

617.988.3100

CHIA.

www.mass.gov/chia/hospitals

For descriptions of the metrics, please see Technical Appendix.

Non-acute hospitals in Massachusetts are typically identified as psychiatric, rehabilitation, and chronic care facilities. CHIA has defined non-acute hospitals in this publication using the Massachusetts Department of Public Health (DPH) and Department of Mental Health (DMH) license criteria.

Psychiatric hospitals are licensed by DMH for psychiatric services, and by DPH for substance abuse services.

Rehabilitation hospitals provide intensive post-acute rehabilitation services, such as physical, occupational, and speech therapy services. For Medicare payment purposes, the federal government classifies hospitals as rehabilitation hospitals if they provide more than 60% of their inpatient services to patients with one or more of 13 diagnoses listed in federal regulations.

Chronic hospitals are hospitals with an average length of patient stay greater than 25 days. These hospitals typically provide longer-term care, such as ventilator dependent care. Medicare classifies chronic hospitals as Long-Term Care Hospitals, using the same 25-day

[‡] Costs were adjusted to exclude direct medical education costs and physician compensation.

[†] Average Non-Acute Hospital does not include Specialty hospitals.