

# MA Center for Health Information & Analysis

# Case Mix User Workgroup

July 26, 2016

# Agenda



- Announcements
- Presentation: Why did CHIA lift the limit on number of diagnosis and procedure codes in FY15 Case Mix?
- Q&A

### **Announcement**



- New CHIA Executive Director Ray Campbell
  - Commissioner (Acting E.D.) at the GIC and former CEO of MA Health Data Consortium
  - Will be starting August 1st
- Steve McCabe, CHIA's current Deputy Executive Director of Health Analytics and Finance has been the Interim Executive Director since Aron Boros left in June

# Case Mix FY15 Release

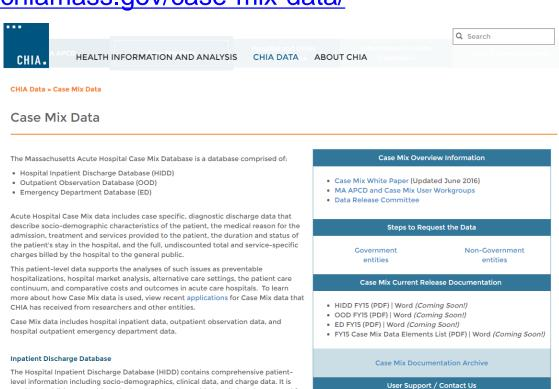


- We are accepting applications for FY15 Case Mix data NOW
- Inpatient Data is available NOW
  - Emergency Department ready in late August
  - Outpatient Observation ready in early September
- Apply for all files now and we will fulfill them as they become available.
- FY15 Case Mix data in LDS format
- FY04-FY14 available in old "Levels" format (can request on the same application form)
- FY15 Release Documentation should be posted soon

# Case Mix Webpage



#### http://www.chiamass.gov/case-mix-data/



MA APCD / Case Mix User

Information for Data Submitters

apcd.data@state.ma.us

#### **Outpatient Observation Database**

The Outpatient Hospital Observation Discharge Database (OOD) contains

information about this data, please see the documentation manual.

used to establish reasonable and adequate rates, to enable hospitals to be grouped for comparing costs, to assist in the formulation of health care delivery and financing

policy, and to assist in the provision and purchase of health care services. For more

# **Revised Application Forms**



Posted here: <a href="http://www.chiamass.gov/case-mix-application-documents/">http://www.chiamass.gov/case-mix-application-documents/</a>

CHIA. HEALTH	INFORMATION AND ANALYSI	S CHIA DATA ABOU	т сніа	Q Search
MA APCD	Case Mix Data	Hospital and Other Provider Data	Information for Data Submitters	
IA Data » Case Mix Applica	tion Documents			
se Mix Fee Schedule Administrative Bulletin 15-0 Effective June 1, 2015)	<b>Update</b> 07: 957 CMR 5:00: Health Care Claim:	s, Case Mix and Charge Data Re	lease Procedures (PDF)   Word	
pplication Materials fo	or Government Entities Requ	esting Case Mix Data:		
Case Mix Application Form Governmental Entity Data	- Government Entities (PDF)   Word Jse Agreement (PDF)   Word			
application Materials fo	or Non-Government Entities	Requesting Case Mix Da	ta:	
Fee Remittance or Fee Wai	ver Request Form (PDF)   Word			

PLEASE NOTE: Important Information for Non-Governmental Requests for APCD and Case Mix Data (PDF) | Word

• Data Use Agreement (PDF) | Word

# MA APCD Release 5.0



- Apply for data NOW application forms are posted on the APCD website: <a href="http://www.chiamass.gov/application-documents">http://www.chiamass.gov/application-documents</a>
- Data should be ready to go out the door by July 31st
- Release documentation (release notes, full data specifications, etc.) will be posted over the next couple of weeks)
- No change in fees or fee waiver provisions with this release

## MA APCD Release 5.0



#### <u>Highlights of Release 5.0 Include:</u>

- Data is available for dates of service from January 1, 2011 to December 31, 2015 as paid through March 31, 2016.
  - Data submitted to CHIA after March 2016 is not included in the files
- Comprehensive and recently updated data, including resubmissions from several large carriers
- Versioning for additional carriers beyond those carriers from APCD Release 4.0 (Blue Cross Blue Shield of Massachusetts, Tufts Health Plan, Harvard Pilgrim, and MassHealth)
  - A full list of Carriers versioned will be available closer to release implementation

## MA APCD Release 5.0



#### <u>Additional Highlights of Release 5.0:</u>

- Government users may request both Level 2 and Level 3 elements, including MassHealth Enhanced Eligibility file and Benefit Plan file data
- Non-Government users may request groups of Level 2 data elements, as curated by CHIA into Limited Data Sets (same as Release 4.0).
- Some data elements have been derived by CHIA from submission data elements or have been added to the database to aid in versioning and identifying claims (e.g. Unique Record IDs and status flags).
  - More information will be available in the MA APCD Data Elements Reference Guide closer to the release date (will be posted with release documentation on the APCD website



# **QUESTIONS?**



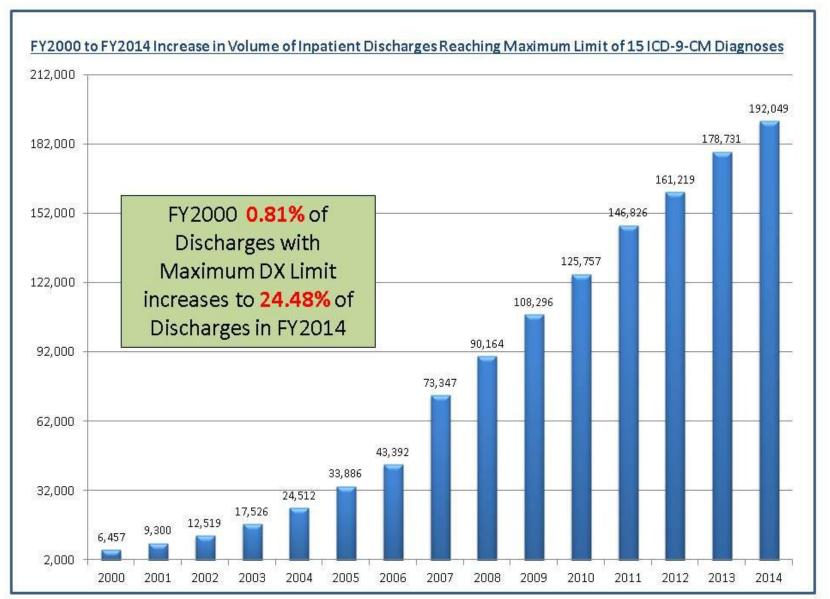
# **QUESTIONS SUBMITTED BY USERS**

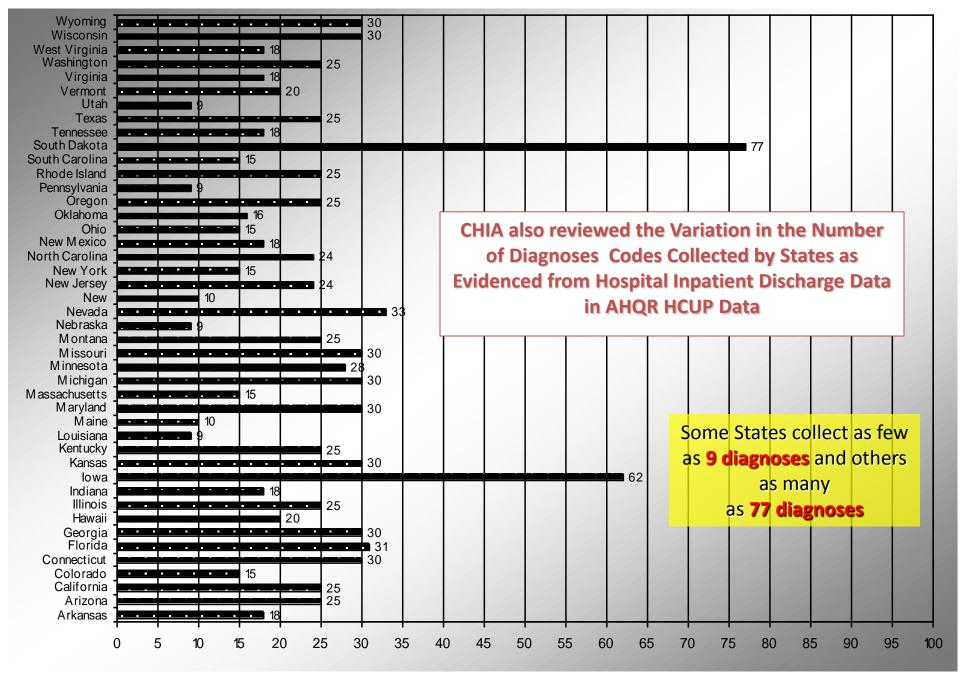


### **QUESTION:**

In FY2015, why did CHIA lift the limit on number of diagnosis and procedure codes?

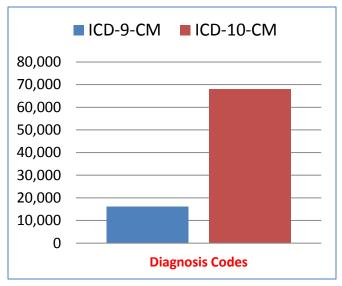
**ANSWER**: After reviewing a 15-year trend in percent of inpatient discharge records reaching the maximum limit, CHIA saw that in FY2014 (last year's data release), 24% of records reached the maximum limit.

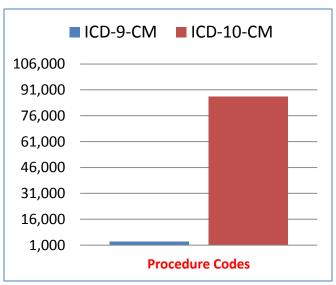




# **QUESTION:** In FY2015, why did CHIA lift the limit on number of diagnosis and procedure codes? (continued)

#### Comparison of ICD-9-CM to ICD-10-CM Code Volume





#### **ANSWER** (continued):

Even though the FY2015 data does not include ICD-10-CM data, next year's FY2016 release will.

The ICD-10-CM coding rubric includes significantly more codes than ICD-9-CM. ICD-9-CM has approximately 14,000 diagnosis codes and 3,000 procedure codes in comparison to ICD-10-CM's 68,000 diagnosis codes and 87,000 procedure codes. This increase substantiated the need to lift the limit on diagnosis and procedure codes.

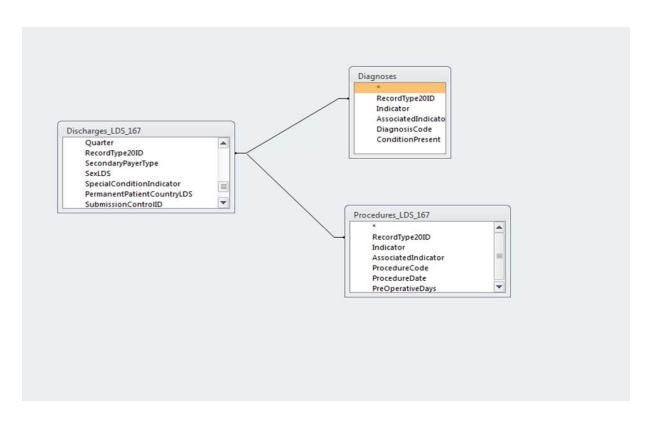
# **QUESTION:** As a result of lifting the limit, did the volume of diagnosis codes in FY2015 data actually increase?

<u>ANSWER</u>: Yes, there was a 24.1% increase in diagnosis codes and a 23.9% increase in additional E-Codes not recorded in the dedicated E-Code Field.

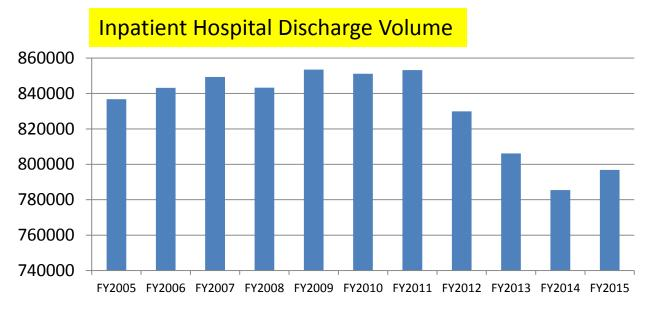
	FY2014	FY2015	Percent Change
Number of Discharges	785,485	796,835	1.4%
Number of Total Diagnosis Codes	7,105,076	9,360,020	24.1%
Number of E-Codes in Dedicated and DX Fields	138,058	149,956	7.9%
Number of Additional E-Codes in DX Fields	61,806	81,192	23.9%

# **QUESTION:** As a result of lifting the limit, has the release data file structure changed?

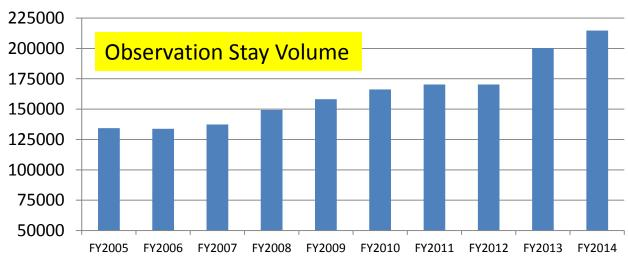
<u>ANSWER</u>: Yes, many of you are use to linking the main discharge data file by RecordType20ID as a one-to-many relationship to the DRG files and revenue code services files by RecordType20ID. The diagnosis codes file and procedure code file can also be linked to the main discharge data by RecordType20ID. See Example Below...



# QUESTION: If I am applying for Inpatient Hospital Discharge Data to study septicemia, do you recommend that I also apply for observation stay data or are the observation stay cases not serious?



ANSWER: Yes, the decrease in inpatient discharges has been paralleled by an increase in observation stay utilization and observation stay deaths. Some of those deaths do include septicemia cases.



# **Questions?**



- Questions related to APCD : (apcd.data@state.ma.us)
- Questions related to Case Mix: (casemix.data@state.ma.us)

REMINDER: Please include your IRBNet ID#, if you currently have a project using CHIA data

# **Call for Topics and Presenters**



If there is a **TOPIC** that you would like to see discussed at an MA APCD or Case Mix workgroup, contact Adam Tapply [adam.tapply@state.ma.us]

If you are interested in **PRESENTING** at an MA APCD or Case Mix workgroup, contact Adam Tapply [adam.tapply@state.ma.us]

You can present remotely from your own office, or in-person at CHIA.